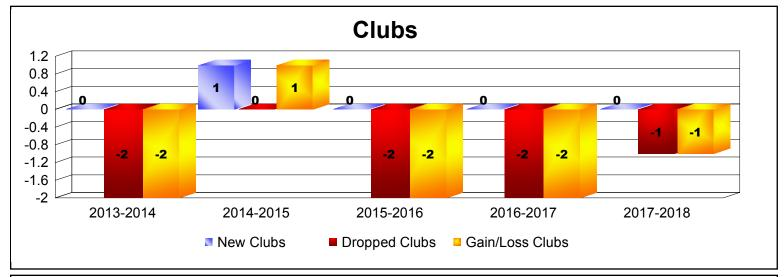
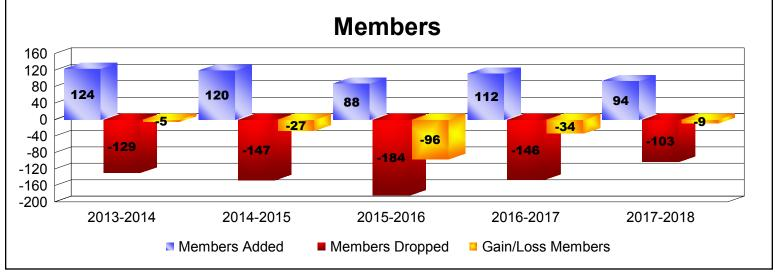
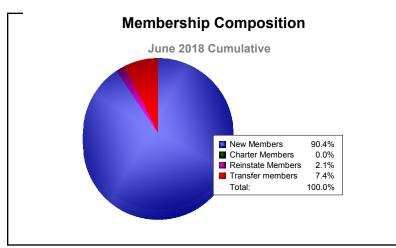
District 202 D

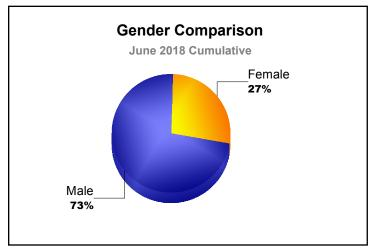
As of June 2018 Cumulative

Year	New Clubs	Dropped Clubs	Gain/ Loss Clubs	New Members	Charter Members	Reinstate Members	Transfer Members	Total Member Added	Total Members Dropped	Gain/ Loss Members
2013-2014	0	-2	-2	113	2	0	9	124	-129	-5
2014-2015	1	0	1	84	20	1	15	120	-147	-27
2015-2016	0	-2	-2	75	1	0	12	88	-184	-96
2016-2017	0	-2	-2	90	1	1	20	112	-146	-34
2017-2018	0	-1	-1	85	0	2	7	94	-103	-9
Average	0	-1	-1	89	5	1	13	108	-142	-34









MBR0065 Page 1 of 1 8/27/2018 9:22:59AM